

**ARAB CITY** 

SCHOOL SYSTEM SNAPSHOT: 2020 EDITION\* 750 Arabian Drive N.E. | Arab, AL 35016 | (256) 586-6011

Superintendent **Board Members** 

Dr. Johnny Berry

Wayne Trimble, Judy Ann Collier, Dr. B.C. Maze, Chuck Reynolds, Kristy Thomas

# By the Numbers

	Schools <sup>1</sup>	4
¥ī	Students/ADM <sup>2</sup>	2,493
×	Free & Reduced Lunch	35%
	Community Eligibility Program	24%
	Number of Route Buses <sup>3</sup> State-Funded Buses <sup>4</sup>	
	Students Bused	
Å	Full-Time Employees  Teachers	295 172
	Principals/ Assistant Principals	9
	Counselors	5
	Librarians	4
	Other Certified Employees	. 7
	Support Personnel	98

<sup>&</sup>lt;sup>1</sup> Schools with enrollment, including Alternative and Career Technical Education



\$1,602,910

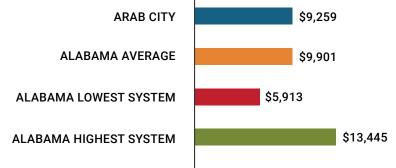
Cost of One Month's Operation 5



1.01

**Number of Months Reserve Balance** 

## **Compare Your School System Total Per-Pupil Expenditures (PPE)**



# **Arab City**

**Per Pupil Expenditures** 

UNITED STATES AVERAGE 6

Federal PPE Rank \_\_\_\_ 122 State PPE Rank \_\_\_\_\_73

Local PPE Rank



\$12,602

Per Pupil Expenditures among 137 systems

OVERALL SYSTEM RANK 100

<sup>&</sup>lt;sup>2</sup> Average Daily Membership

<sup>3</sup> Data collected in FY16 and used for FY18 funding

<sup>&</sup>lt;sup>4</sup> Percent of school system bus fleet renewal eligible for state funding

 $<sup>^{\</sup>rm 5}$  Calculation excludes Transportation Fleet Renewal and Public School Fund Capital Outlay

<sup>&</sup>lt;sup>6</sup> 2017-2018 NEA Rankings of the States

## **School System Revenue**

#### How was your school system funded?1

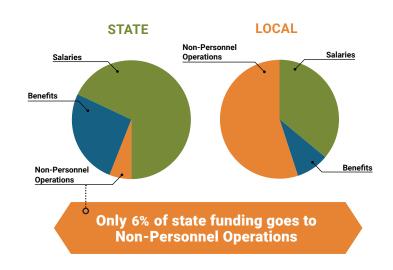


#### **School System Spending**

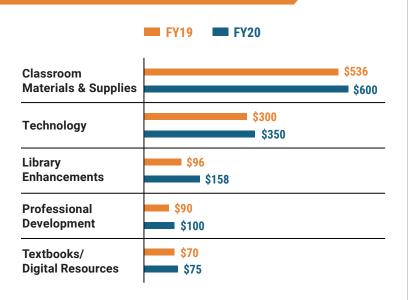
How did your school system spend state & local dollars?

	STATE SPENDING <sup>2,3</sup>	LOCAL SPENDING <sup>2</sup>
Salaries	\$11,332,864	\$1,801,395
Benefits	\$4,410,384	\$450,730
Non-Personnel Operations	\$1,010,038	\$2,787,127
TOTAL	\$16,753,286	\$5,039,252

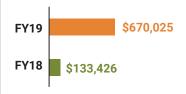
Revenues and expenditures may contain nominal variances



## **Instructional Support**



## **Educational Advancement** & Technology Fund



<sup>4</sup>These one-time supplemental funds may be used for repairs and deferred maintenance, classroom instructional supplies, insurance for facilities, transportation, technology and school safety measures.

### **System Debt**

TOTAL DEBT<sup>5</sup> **DEBT PER STUDENT** \$13,017,898 \$5,222

<sup>5</sup>The debt totals in system audit reports may differ due to audit adjustments



Sally Smith, J.D. **Executive Director** 

Lissa Tucker, J.D. Director of Government Relations 43 South Jackson Street Montgomery, Alabama 36104

1-800-562-0601 | AlabamaSchoolBoards.org

<sup>&</sup>lt;sup>2</sup> Does not include debt service or capital outlay

<sup>3</sup> Includes 10-mill match